PublicInvest Research Non-Rated Note

Tuesday, June 16, 2015

KDN PP17686/03/2013(032117)

SEG International

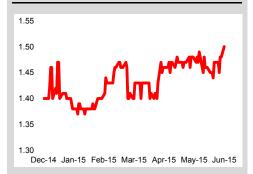
Fair Value: RM1.86

DESCRIPTION

An education provider that has a full University status with 6 campuses serving approximately 25,000 students currently

| Fair Value | RM1.86 |
|-------------------|-----------|
| Current Price | RM1.50 |
| | |
| Market | Main |
| Sector | Education |
| Bursa Code | 9792 |
| Bloomberg Ticker | SYS MK |
| Shariah-Compliant | Yes |

SHARE PRICE CHART



| 52 Week Range (RM) | RM1.35 - RM1.50 |
|----------------------------|-----------------|
| 3-Month Average Vol ('000) | 231.9 |

SHARE PRICE PERFORMANCE

| | 1M | 3M | 6M |
|------------------|-----|------|------|
| Absolute Returns | 1.4 | 6.4 | 10.2 |
| Relative Returns | 6.6 | 10.8 | 4.1 |

KEY STOCK DATA

| Market Capitalisation (RMm) | 1,082.6 |
|-----------------------------|---------|
| No. of Shares (m) | 721.7 |

MAJOR SHAREHOLDERS

| | % |
|--------------------------------|------|
| Navis Capital Partners Limited | 39.7 |
| Tan Sri Clement Hii Chi Kok | 30.8 |
| Pelaburan Mara Berhad | 0.9 |

Research Team T 603 2268 3000 **F** 603 2268 3014

E research@publicinvestbank.com.my

Turning The Corner

Starting off as the Systematic Education Group back in the day and more synonymous with the Institute of Chartered Secretary and Administrators (ICSA) and London Chamber of Commerce and Industry (LCCI) qualifications, the Group has certainly come a long way since then, evolving and morphing over the years into an education sprawling over 6 campuses serving approximately 25,000 students currently. We came away from a recent meeting with management reinforced in our belief that the Group's fortunes are set for a turnaround following recent years' weaknesses, and will continue to thrive for years to come and prove itself an attractive value proposition. Downside is limited by an attractive (and possibly sustainable) dividend yield of 5%-7% while upside is at least RM1.86 per share based on a prospective EV/EBITDA multiple of 30x, the price at which the company was attempted to be privatized at by current controlling shareholders Navis Capital and Tan Sri Clement Hii.

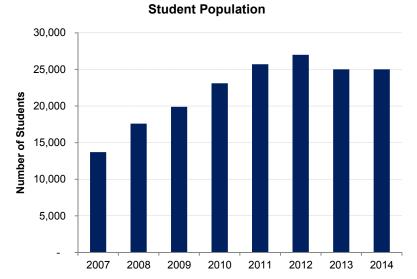
- Background of the company. The origins of the company can be traced to its first centre in downtown Kuala Lumpur in 1977, as the Systematic Business Training Centre. 12 years later, the Group expanded into Penang. 18 later in 1995, the Systematic Education Group was listed on the KLSE Second Board. It was in 2001 when the Group moved onto the "next level" by merging with the PRIME Group which comprised the PRIME Colleges, MSC International College, Summit International College, IBMS College and IFPA Resources. The Group quickly rebranded as SEG International or SEGi to reflect its new entity and direction, cutting out the lower-end courses and shifting into the mid-market segment. With its listing transferred to the Main Board of Bursa Malaysia in 2004, signifying its growing financial strength, SEGi's main and largest campus, SEGi College Malaysia was opened in Kota Damansara (KD) in 2007. 2008 and 2012 were particularly momentous milestones for the Group, marking respective upgrades for the KD campus into University College and full University statuses.
- Student growth at a compounded annual growth rate (CAGR) of 9% per annum over the last 7 from 2007 to 2014 is no small feat, particularly in light of ever-present competitive pressures from the steady stalwarts (the likes of HELP and Taylors) and the mushrooming of many other private institutions of higher learning. Offering a myriad of qualifications which include the Bachelor of Medicine, Bachelor of Surgery (MBBS), Bachelor of Dental Surgery and Doctor of Business Administration amongst others, the Group now sees 20% of its student population coming from over 80 countries, with the number expected to rise further to 25% within 3 years.

| KEY FORECAST | TABLE (| RM m) | | | | |
|----------------|---------|-------|-------|-------|-------|--------|
| FY Dec (RM m) | 2010A | 2011A | 2012A | 2013A | 2014A | CAGR |
| Revenue | 217.6 | 278.3 | 284.9 | 236.8 | 242.0 | 2.7% |
| Pre-tax Profit | 54.3 | 88.2 | 68.4 | 31.7 | 24.4 | -18.1% |
| Net Profit | 43.1 | 72.3 | 60.3 | 32.9 | 23.4 | -14.2% |
| EPS (Sen) | 8.7 | 14.1 | 10.2 | 5.4 | 3.6 | -19.8% |
| P/E (x) | 17.2 | 10.6 | 14.7 | 27.8 | 41.7 | |
| DPS (Sen) | 14.0 | 31.0 | 5.0 | 7.5 | 11.0 | |
| Dividend Yield | 9.3% | 20.7% | 3.3% | 5.0% | 7.3% | |

Source: Company, PublicInvest Research estimates Note: 2010 standardized for 1-for-2 share split

PUBLIC INVESTMENT BANK BERHAD

Figure 1: Student Population



Source: Company, PublicInvest Research

Figure 2: University Partners





















Source: Company, PublicInvest Research



| Table 1: Campus Details | | | | | | |
|-------------------------|--------------------|-------------------|----------|--|--|--|
| | Campus | Location | Capacity | Key Programmes | | |
| 1 | SEGi University | Kota Damansara | 14,000 | Health Sciences, Medicine, Optometry, Pharmacy, Dentistry | | |
| 2 | SEGi KL | Kuala Lumpur | 7,000 | Foundation to Masters degree in business, accounting, marketing | | |
| 3 | SEGi Subang | Subang Jaya | 6,000 | Childhood education, creative arts design, American Degree Program | | |
| 4 | SEGi Sarawak | Kuching | 3,500 | Management, accountancy, hospitality, law, information technology | | |
| 5 | SEGi Penang | Green Hall | 3,000 | Business, accountancy, marketing, human resource, mass communication | | |
| | | | 33,500 | | | |

Source: Company, PublicInvest Research

Investment Merits

Right market segment. SEGi serves the masses in the low-to-mid market segment, providing a steadier stream of recurring income from its students. Unlike its peers Taylors and Sunway which serves the slightly higher-end market and which invariably sees its students depart for overseas destinations post completion of diploma, pre-university and/or foundation programs, the SEGi Group sees about 90% of its students completing their A-Z of education qualifications domestically, ensuring a steady income stream over 4 years at the very least.

Disproportionate gap in fee structure relative to its peers provide more **earnings upside** should the Group decide to close it. Typically only increasing its fees by 10%-20% every 2-3 years as and when it sees fit, the near-40% "discount" to its peers' fee structure leaves it plenty of room for upside surprises. Additionally, ancillary income could also be a potential earnings boost. For instance, an RM100 processing/registration fee (a small amount any student wouldn't mind paying given the fee structure gaps) charged to the 25,000 students could see RM2.5m (c. +10%) flow right through to its bottomline.

Current weakening of the Ringgit benefits SEGi in more ways than one. Firstly, it could increase its international student exposure in line with its plans of raising the number to 25% of total student population within 3 years. Foreign students will normally generate higher revenues given other "related" requirements apart from education services, like hostel and other miscellaneous charges. Secondly, the weakening also discourages local students from studying abroad thereby possibly encouraging stronger enrolment numbers in its in-house degree courses.

Scalability and profitability. With a 25,000 student enrolment (and room for more), fixed operational expenses like staff and advertising costs would be more than sufficiently covered, evidenced by its attractive pretax margins of 15%. Part of the 25,000 includes healthy numbers in the health sciences program, a pleasant surprise given that these degrees enjoy slightly more lucrative margins and are expected to improve overall profitability. Medicine's 120 student quota, Dentistry's 50, Pharmacy's 50 and Optometry's 60 have been filed.

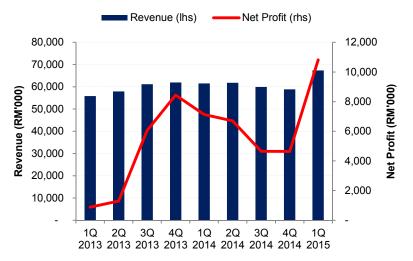
Financials

Excluding the one-off RM15.8m land sale gain registered in 2013, net profits grew an admirable 53%, a pace at which it plans to maintain over the next 2 years. If its recent 1QF15 numbers are anything to go by, such a feat may not be impossible, underpinned by its sustainable student growth, higher margins from its growing international student population and lower effective tax rates.

PUBLIC INVESTMENT BANK BERHAD

With a cash pile of RM77m as at March 2015 (with another net RM50m expected post the sale of its land in Setia Alam) in addition to having an almost-negligible debt level, financial strength is in no question.

Figure 3: Summary Of Key Financials (Quarterly)



Source: Company, PublicInvest Research

What's obvious is that the Group has not stinged in paying out dividends, in some years even going up to >300% payout ratio. With earnings expected to strengthen in the years ahead, there certainly is scope for higher payments.

| Table 2: Dividend Payout (RM'000) and Payout Ratio (%) | | | | | | |
|--|--------|---------|--------|--------|--------|--|
| | 2010 | 2011 | 2012 | 2013 | 2014 | |
| Payout for the year | 17,587 | 173,195 | 33,244 | 50,127 | 72,620 | |
| Net Profit for the year | 43,059 | 72,314 | 60,343 | 32,978 | 23,363 | |
| Payout Ratio (%) | 40.8% | 239.5% | 55.1% | 152.0% | 329.6% | |

Source: Company, PublicInvest Resarch

Valuation

Benchmarks – Interesting to note that recent merger and acquisition activities have been in this particular education sector, demonstrating its appeal to investors. HELP International was privatized in 2014 at 30x its price-earnings multiple, an institution with 8,000 students at a value of RM359m. Inti Universal, on the other hand, was taken over by the Laureate Group at 20x its price-earnings multiple back in 2008 when it had just expended a huge amount constructing its new flagship campus in Nilai, a transaction valuing the company at RM239m. Fast forward to 2012, SEGi was attempted to be privatized at RM1.714 per share and RM1.214 per warrant by private equity group Navis Capital Partners, together with controlling shareholder Tan Sri Clement Hii, which failed incidentally.

What now? With the general offer then implying a price-to-book and EV/EBITDA multiple of 4.2x and 30x respectively, similar parameters would see SEGi valued at a conservative **RM1.86** per share today (and that only assumes Navis not making any gains other than dividend income over the recent 3 years, which is not a likely scenario).



RATING CLASSIFICATION

STOCKS

OUTPERFORM The stock return is expected to exceed a relevant benchmark's total of 10% or higher over the next 12months.

NEUTRAL The stock return is expected to be within +/- 10% of a relevant benchmark's return over the next 12 months.

UNDERPERFORM The stock return is expected to be below a relevant benchmark's return by -10% over the next 12 months.

TRADING BUYThe stock return is expected to exceed a relevant benchmark's return by 5% or higher over the next 3 months but

the underlying fundamentals are not strong enough to warrant an Outperform call.

TRADING SELL The stock return is expected to be below a relevant benchmark's return by -5% or more over the next 3 months.

NOT RATED The stock is not within regular research coverage.

SECTOR

OVERWEIGHT The sector is expected to outperform a relevant benchmark over the next 12 months.

NEUTRAL The sector is expected to perform in line with a relevant benchmark over the next 12 months.

UNDERWEIGHT The sector is expected to underperform a relevant benchmark over the next 12 months.

DISCLAIMER

This document has been prepared solely for information and private circulation only. It is for distribution under such circumstances as may be permitted by applicable law. The information contained herein is prepared from data and sources believed to be reliable at the time of issue of this document. The views/opinions expressed herein are subject to change without notice and solely reflects the personal views of the analyst(s) acting in his/her capacity as employee of Public Investment Bank Berhad ("PIVB"). PIVB does not make any guarantee, representations or warranty neither expressed or implied nor accepts any responsibility or liability as to its fairness liability adequacy, completeness or correctness of any such information and opinion contained herein. No reliance upon such statement or usage by the addressee/anyone shall give rise to any claim/liability for loss of damage against PIVB, Public Bank Berhad, its affiliates and related companies, directors, officers, connected persons/employees, associates or agents.

This document is not and should not be construed or considered as an offer, recommendation, invitation or a solicitation of an offer to purchase or subscribe or sell any securities, related investments or financial instruments. Any recommendation in this document does not have regards to the specific investment objectives, financial situation, risk profile and particular needs of any specific persons who receive it. We encourage the addressee of this document to independently evaluate the merits of the information contained herein, consider their own investment objectives, financial situation, particular needs, risks and legal profiles, seek the advice of their, amongst others, tax, accounting, legal, business professionals and financial advisers before participating in any transaction in respect of any of the securities of the company(ies) covered in this document.

PIVB, Public Bank Berhad, our affiliates and related companies, directors, officers, connected persons/employees, associates or agents may own or have positions in the securities of the company(ies) covered in this document or any securities related thereto and may from time to time add or dispose of, or may be materially interested in, any such securities. Further PIVB, Public Bank Berhad, our affiliates and related companies, associates or agents do and/or seek to do business with the company(ies) covered in this document and may from time to time act as market maker or have assumed an underwriting commitment in the securities of such company(ies), may sell them or buy them from customers on a principal basis, may have or intend to accommodate credit facilities or other banking services and may also perform or seek to perform investment banking, advisory or underwriting services for or relating to such company(ies) as well as solicit such investment advisory or other services from any entity mentioned in this document. The analyst(s) and associate analyst(s) principally responsible for the preparation of this document may participate in the solicitation of businesses described aforesaid and would receive compensation based upon various factors, including the quality of research, investor client feedback, stock pickings and performance of his/her recommendation and competitive factors. Hence, the addressee or any persons reviewing this document should be aware of the foregoing, amongst others, may give rise to real or potential conflicts of interest.

Published and printed by:

PUBLIC INVESTMENT BANK BERHAD (20027-W)

9th Floor, Bangunan Public Bank 6, Jalan Sultan Sulaiman 50000 Kuala Lumpur T 603 2268 3000 F 603 2268 3014 Dealing Line 603 2268 3129